Al Illustrator: Translating Raw Descriptions into Images by Prompt-based Cross-Modal Generation

Yiyang Ma* Wangxuan Institute of Computer Technology, Peking University Beijing, China myy12769@pku.edu.cn Huan Yang Microsoft Research Beijing, China huayan@microsoft.com Bei Liu Microsoft Research Beijing, China bei.liu@microsoft.com

Jianlong Fu Microsoft Research Beijing, China jianf@microsoft.com Jiaying Liu[†] Wangxuan Institute of Computer Technology, Peking University Beijing, China liujiaying@pku.edu.cn

ABSTRACT

AI illustrator aims to automatically design visually appealing images for books to provoke rich thoughts and emotions. To achieve this goal, we propose a framework for translating raw descriptions with complex semantics into semantically corresponding images. The main challenge lies in the complexity of the semantics of raw descriptions, which may be hard to be visualized (e.g., "gloomy" or "Asian"). It usually poses challenges for existing methods to handle such descriptions. To address this issue, we propose a Prompt-based Cross-Modal Generation Framework (PCM-Frame) to leverage two powerful pre-trained models, including CLIP and StyleGAN. Our framework consists of two components: a projection module from Text Embeddings to Image Embeddings based on prompts, and an adapted image generation module built on StyleGAN which takes *Image Embeddings* as inputs and is trained by combined semantic consistency losses. To bridge the gap between realistic images and illustration designs, we further adopt a stylization model as postprocessing in our framework for better visual effects. Benefiting from the pre-trained models, our method can handle complex descriptions and does not require external paired data for training. Furthermore, we have built a benchmark that consists of 200 descriptions from literature books or online resources. We conduct a user study to demonstrate our superiority over the competing methods of text-to-image translation with complicated semantics.

CCS CONCEPTS

• Computing methodologies \rightarrow Computer vision.

Permission to make digital or hard copies of all or part of this work for personal or classroom use is granted without fee provided that copies are not made or distributed for profit or commercial advantage and that copies bear this notice and the full citation on the first page. Copyrights for components of this work owned by others than ACM must be honored. Abstracting with credit is permitted. To copy otherwise, or republish, to post on servers or to redistribute to lists, requires prior specific permission and/or a fee. Request permissions from permissions@acm.org.

MM '22, October 10–14, 2022, Lisboa, Portugal © 2022 Association for Computing Machinery. ACM ISBN 978-1-4503-9203-7/22/10...\$15.00 https://doi.org/10.1145/3503161.3547790

KEYWORDS

ACM Reference Format:

Yiyang Ma, Huan Yang, Bei Liu, Jianlong Fu, and Jiaying Liu. 2022. AI Illustrator: Translating Raw Descriptions into Images by Prompt-based Cross-Modal Generation. In *Proceedings of the 30th ACM International Conference on Multimedia (MM '22), October 10–14, 2022, Lisboa, Portugal.* ACM, New York, NY, USA, 9 pages. https://doi.org/10.1145/3503161.3547790



Figure 1: Illustrations generation examples of the proposed AI Illustrator framework. The realistic images are further style transferred as the final illustration design. The descriptions are raw descriptions obtained from the Internet or excerpted from books. The major attributes are <u>underlined</u>. An interesting fact is that even Cho Chang is not explicitly expressed as an Asian girl, our method can infer this from her name and generate an ethnic Chinese girl.

1 INTRODUCTION

Characters or scenarios in books often attract readers to image what they really look like. People expect that there could be a method to translate raw descriptions into images in order to help

^{*}This work was done while Yiyang Ma was a research intern at Microsoft Research

 $^{^\}dagger$ Corresponding author. This work is supported by the National Natural Science Foundation of China under Contract No.62172020.

people imagine. The result images of translation must match the descriptions in the aspect of semantics. In the past, this work can only be done by humans, since there are two challenges. The first challenge is the raw descriptions can be long and complicated, and are hard to be visualized precisely. The descriptions not only can be specific, *e.g.*, skin color or hair length, but also can be abstract, *e.g.*, the emotions or personalities. And there may be multiple semantics in one description. The second challenge is that the images should have fine-grained attributes which should be impressive. In this work, we pay attention to dealing with such descriptions with long sentences and complex semantics, and illustrate them with semantic consistency and high quality.

Existing methods [9, 17, 18, 26, 29–31, 33, 43] of text-to-image translation have achieved great results due to the recent cross-modal researches. However, such complex descriptions are difficult for them to handle. Xu et al. [31] and Tao et al. [26], use paired data to train, so their performances heavily rely on the quality of datasets and they cannot process those words out of the vocabulary. That means it is nontrivial for them to translate raw descriptions in our task. Xia et al. [30] and Patashnik et al. [17], have the ability to deal with complex texts, while they fail in some cases (e.g., text contains rich semantics, as shown in Figure 5) because their optimization methods cannot take full advantage of pre-trained vision-language models. Besides, optimization methods are also time-consuming so it is unpractical to widely utilize these methods. In conclusion, previous methods cannot resolve the two challenges we mention.

In this work, we propose a simple but effective framework named Prompt-based Cross-Modal Projection Framework (PCM-Frame) to translate raw descriptions into illustrations. Our method can resolve the two challenges above because of the appropriate design with two pre-trained models including StyleGAN and Contrastive Language-Image Pre-training (CLIP). However, how to jointly leverage the two pre-trained models is nontrivial and challenging. That is because there are enormous gaps between the different latent spaces of StyleGAN and CLIP and it is hard to bridge these gaps.

To achieve this goal, we introduce two novel modules in our method. First, a prompt-based projection module which projects Text Embeddings to Image Embeddings is proposed. Prompt, as usually a method of adapting pre-trained models to downstream tasks, has been extensively utilized in natural language processing (NLP) problems [14]. In our work, they are used to connect the two latent spaces of CLIP, representing "a normal description" and "a normal image" in order to be on behalf of the whole latent space. CLIP encodes texts to Text Latent Space and images to Image Latent Space. Semantically aligned image-text pairs will be encoded to embedding pairs which have high cosine similarity, and vice versa. In this module, we take a specific pair of Text Embedding and Image Embedding as "prompts" and migrate the input Text Embedding which is extracted from the input text description to input Image Embedding by the connection of prompt embeddings. Second, we propose a module which projects Image Embeddings to Style-GAN Embeddings and generates images from them by StyleGAN. StyleGAN [7, 8], as one of the most notable Generative Adversarial Network (GAN) [5] frameworks, helps us to generate images with high quality. This module contains a network trained on paired data which are randomly sampled. We randomly sample StyleGAN Embeddings, generate images from them by pre-trained StyleGAN

and extract *Image Embeddings* from them by CLIP. The training of this projection module does not require any external data. In order to train the network with semantics maintained, we further design combined semantic consistency losses for the training of this network to ensure we can generate semantically accurate images by StyleGAN. At last, we use a style transfer method [28] to cartoonize them so that these images can be used as illustrations for books. Two results of our method are provided in Figure 1.

Besides, we build a benchmark consisting of 200 raw descriptions of characters which are challenging to visualize. We evaluate the performance of our method on some of the descriptions and conduct a user study on these translation results. In summary, this work has the following contributions:

- We propose a framework that can translate complicated raw text descriptions into illustrations with high semantic consistency, quality, and fidelity.
- We propose a novel prompt-based projection from Text Embeddings to Image Embeddings. We also propose a loss function which helps our framework keep the semantic consistency and the training process doesn't require any external paired data.
- Experiments demonstrate the superiority of our method. The user study shows that more than 89% of 2200 votes from 22 subjects prefer our method to other state-of-the-art methods.

2 RELATED WORK

2.1 Text-to-Image Semantic Alignment

In order to translate a text into an image, checking whether the text and the image are semantically aligned is necessary.

In the early years, works like [2, 12, 21, 31, 38, 39, 41] train a pair of text encoder and image encoder separately to semantically align them. Reed et al. [21] train two simple networks to extract embeddings from texts and images respectively. For those pairs of text and image which relatively semantically aligned, the embedding pairs will have a higher dot product and vice versa. Xu et al. [31] propose a method with an attention mechanism called Deep Attentional Multimodal Similarity Model (DAMSM). Li et al. [10, 11], Tao et al. [26], Zhu et al. [43] also use this model. All the methods above need to be trained for a certain translation task. So, their performance heavily relies on the quality of the datasets and they cannot encode the words out of the vocabulary of the datasets.

The methods of extracting fine grained level features of images [3, 42] are also inspiring. Following the success of BERT [1] in language tasks, recent works typically use transformers [27] as baseline models. A recent model, based on Contrastive Language-Image Pre-training (CLIP) [19], builds two encoders of transformer for a wide range of images and texts. CLIP is trained on 400 million text-image pairs which are collected from a variety of publicly available sources on the Internet. There are two latent spaces, one for texts and another for images. In our work, we take CLIP as our text-to-image alignment checking module.

2.2 Text-to-Image Translation

Due to the great development of GANs in many fields [32, 34–37, 40], most existing text-to-image translation methods are GAN-based. They can be roughly divided into two categories.

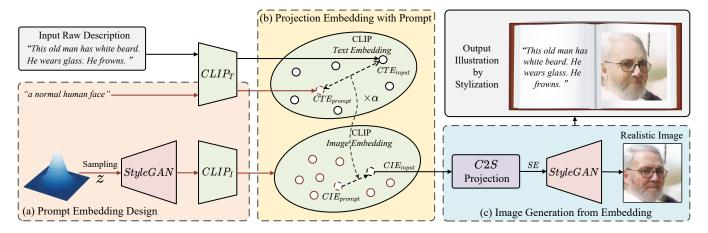


Figure 2: The entire framework of PCM-Frame. $CLIP_T$ and $CLIP_I$ denote the text encoder and image encoder of CLIP. Beforehand, in (a), we design CTE_{prompt} and CIE_{prompt} which are expressed as red dotted circles and used in (b). The CTE_{prompt} is extracted by CLIP from a certain sentence while the CIE_{prompt} is obtained from a big set of CIEs (expressed as red circles). At inference time, the input raw text description is encoded to CTE_{input} by CLIP and projected to the corresponding CIE_{input} in (b). Then, the CIE_{input} is projected to the corresponding SE from which we can generate a semantically aligned realistic image by StyleGAN in (c). At last, the generated realistic image can be further style transferred as the final illustration design. The specific architecture of C2S projection network is shown in Figure 3.

The first category doesn't use pre-trained generation models, e.g., StyleGAN [7, 8]. These methods train an image generator themselves. The pioneering work of Reed et al. [21] approaches text-to-image translation by training a conditional GAN [16] with text embeddings extracted from a pre-trained text encoder. Xu et al. [31] introduce an attention module between images and texts. Following the attention module which is proposed by Xu et al. [31], Zhu et al. [43] introduce a memory writing gate and Tao et al. [26] propose a backbone that generates images directly by Wasserstein distance. Ramesh et al. [20] build a large model with over 12-billion parameters and show a great diversity of text-to-image translation.

The second category uses existing generation models so that the quality of their generated images is better and the training process can be shorter. But because of the domain limitation of the existing generation models, the images they generate are limited in certain domains. Xia et al. [29] map input text to StyleGAN latent space, while Xia et al. [30] use cosine similarity of text and image embeddings encoded by CLIP as a loss function to optimize an embedding in StyleGAN latent space. Due to the usage of CLIP, Xia et al. [30] can process texts with more complex semantics. But its performance is random and visually unpleasant. Patashnik et al. [17] propose three methods to manipulate an existing image. The first method of latent optimization they propose can be used as an image generation method by giving an initial image. Gal et al. [4] transfer images to new text-guided domains by fine-tuning StyleGAN. We use StyleGAN2 [8] in our work.

2.3 Prompt Method in NLP Domain

Prompt is a recently proposed method to "re-formulate" downstream tasks so that these tasks can be resolved by pre-trained models [14]. It can be regarded as an "intermediate". It is first introduced to solve NLP problems. Liu et al. [14] introduce such an

example: when recognizing the emotion of a social media post, "I missed the bus today.", we may continue with a prompt "I felt so _____", and ask the language model (LM) to fill the blank with an emotion-bearing word instead of giving the LM only the sentence "I missed the bus today." which do not have a precise task. In this way, the downstream task is re-formulated so that a pre-trained LM can handle. Without such "prompt"s, if we want to leverage pre-trained models on a downstream task, the models have to be finetuned on the corresponding data, while finetuning is time-consuming and the performances heavily rely on the quality of the dataset.

In NLP domain, there have been many automatic methods [13, 22, 25] of designing prompts for certain tasks instead of manually specifying [15, 24]. We refer the reader to the survey [14] for extensive exposition and discussion on prompt. The methods of prompt have been widely used in NLP domain. No attempt of applying the prompt method in Cross-Modal problems or Computer Vision problems so far. In our work, we leverage the idea of prompt and propose a specific pair of embeddings as "prompt"s to help us bridge the two latent spaces of CLIP. Our method is a novel understanding of prompts which is different from the methods proposed in NLP.

3 PROMPT-BASED CROSS-MODAL GENERATION FRAMEWORK

In this section, we will introduce our AI Illustrator framework that can translate raw text descriptions into vivid illustrations. Our framework consists of two major modules which is shown in Figure 2. The first module in (b) projects $Text\ Embeddings$ (abbreviated as CTE and C denotes CLIP) to $Image\ Embeddings$ (abbreviated as CIE and C denotes CLIP) with $prompt\ embeddings$ and the second module in (c) generates images from the projected CIEs. In particular, we encode the input text to CTE_{input} using CLIP and project it to CIE_{input} via the first module with a pair of $prompt\ embeddings$.

Then, via the second module, the CIE_{input} is projected to the corresponding $StyleGAN \ Z \ Embedding$ (abbreviated as SE, and we use StyleGAN2 in our work) and we generate an image from it which is semantically aligned to the original text by pre-trained StyleGAN. To bridge the gap between realistic images and illustrations, we style transfer the generated images at last. We do not build a direct projection from input text to SE because there are few paired data. So, we take CIE as a transition to connect the texts and SEs.

3.1 Prompt Embedding Design

As we point out in Section 1, CTE_{prompt} and CIE_{prompt} are used to bridge the text and image latent spaces of CLIP and these prompts should represent "a normal description" and "a normal image" respectively. Otherwise, there may be a big distance between the prompt pair and the target pair which may lead to failure. So, it is important to assign an appropriate pair as prompts. Our prompt design is shown in the Figure 2 (a). The specific method of using these prompts will be further explained in Section 3.2.

To make sure that the prompt can represent all data, the *prompt embedding* should be extracted from a big enough set of data. We assume that the *prompt embedding* should have the largest average cosine similarity to all the embeddings in the set. Their lengths are all normalized because only their orientations contain semantics. Taking \boldsymbol{y} to denote the *prompt embedding* and $\boldsymbol{x_i}$ to denote the *i*-th the embeddings in the set, the problem can be formulated as

$$\max_{\mathbf{y}} z = \frac{1}{n} \sum_{i=1}^{n} \frac{\mathbf{y} \cdot \mathbf{x}_{i}}{|\mathbf{y}| \cdot |\mathbf{x}_{i}|},\tag{1}$$

$$s.t.|\boldsymbol{y}| = 1,\tag{2}$$

where \cdot denotes the dot product of vectors, n denotes the number of data in the set and z denotes the average cosine similarity between the *prompt embedding* and all other embeddings. Note that this is a non-linear programming problem which is hard to resolve directly. To address the above issue and obtain *prompt embeddings*, we propose to find the physical meanings of the equations which will help us to solve this problem.

Because the lengths of all of the embeddings are all normalized, Equation 1 can be simplified to

$$\max_{\mathbf{y}} z = \frac{1}{n} \sum_{i=1}^{n} \mathbf{y} \cdot \mathbf{x}_{i}. \tag{3}$$

From Equation 3, by using associative law and commutative law of addition and multiplication, we can get

$$\max_{\mathbf{y}} z = \mathbf{y} \cdot \frac{1}{n} \sum_{i=1}^{n} x_{i}. \tag{4}$$

The above equation represents a hyperplane and z is the constant parameter. The farther the hyperplane is from the origin point, the larger the absolute value of z is. And as the feasible region of this problem is a hypersphere with symmetry which is shown in Equation 2, we can move this hyperplane as far as possible if we want to maximize z. It is easy to see that z will be the largest when the hyperplane and the hypersphere are tangent and \boldsymbol{y} is the unit normal vector of the hyperplane at this moment. Through analytic

geometry, the unit normal vector of the hyperplane is a vector as shown below:

$$y' = \frac{1}{n} \sum_{i=1}^{n} x_i, \ y = \frac{y'}{|y'|}.$$
 (5)

It can be seen that the vector $\boldsymbol{y'}$ is the arithmetic average of all embeddings with unit length.

Specifically, for the image prompt, we can build a big set of images by randomly sampling in $\mathbb Z$ space of StyleGAN and generating images from such latent embeddings. For the text prompt, because it's hard to get a big set of descriptive texts with a large semantic range and the text itself is a carrier of semantics, we can manually specify a certain sentence like the methods mentioned in [14]. For example, for text-to-human face translation, we can simply set sentence "A normal human face." and extract its CTE as CTE_{prompt} . This choice is further discussed in our ablation Section 4.4. But, if there is a text set which has high enough quality, our method can be used to obtain a better CTE_{prompt} .

3.2 Embedding Projection with Prompt

In this section, we encode the input text to CTE_{input} and manage to obtain the corresponding CIE_{input} via the first module shown Figure 2 (b) with the prompts we get in last section. The prompts can be regarded as a pair of "intermediate"s. To be more specific, the CTE_{prompt} is subtracted from the input CTE_{input} , then this difference is added to the CIE_{prompt} . The result is the semantically corresponding CIE_{input} of the input text. This module is shown in Figure 2 (b) and the projection can be formulated as

$$CIE_{input} = CIE_{prompt} + (CTE_{input} - CTE_{prompt}).$$
 (6)

From the perspective of prompt, the summation can be regarded as "re-formulation" as Liu et al. [14] propose. And in contrast, we propose that the subtraction can be regarded as "de-formulation". This projection makes our next module of projection between CIEs and SEs can process CTE_{input} without fine-tuning on CTE-SE pairs which are not easy to obtain. The validity of the linear operations in Equation 6 is supported by the character of CLIP. Further discussions are provided in supplementary materials.

The inference time of this module only uses linear operations among CTE_{input} , CTE_{prompt} and CIE_{prompt} to get CIE_{input} . That means this module can run quite efficient and stably.

In our work, the difference between CTE_{input} and CTE_{prompt} will be multiplied by a constant to control the distinctiveness. So, the actually used method is

$$CIE_{input} = CIE_{prompt} + \alpha \cdot (CTE_{input} - CTE_{prompt}),$$
 (7)

where α is the constant. It can vary in the range of 1 to 2 and is set to 1.75 which is capable for most descriptions empirically.

3.3 Image Generation from Embedding

After getting the CIE_{input} , we manage to generate the corresponding image from it. In the module shown in Figure 2 (c), we map the CIE_{input} we get above to the semantically aligned SE from which we can generate the image we expect. We take a combination of fully connected layers with dense connection as this projection and this network is named as CLIP-to-StyleGAN (CSS) projection network. The architecture of this network is shown in Figure 3. To

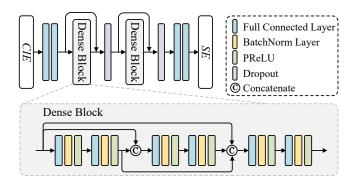


Figure 3: The architecture of CLIP-to-StyleGAN (C2S) projection network.

train this network, we propose to generate CIE-SE pairs. As the distribution of \mathcal{Z} space of StyleGAN is standard normal distribution determinately, we can randomly sample SEs in \mathcal{Z} space and generate images from these SEs by pre-trained StyleGAN. Thus, we can extract CIEs from these images by CLIP. In this way, we can get theoretically infinite CIE-SE pairs to train our network.

The key to this projection is to keep the semantics of CIE_{input} , so the loss of this network should be designed purposefully. Besides, we should also guarantee that the SEs are within Z space so that we can generate images by StyleGAN. In order to optimize the above network, we propose the following combined loss functions.

In order to keep the semantics of CIE_{input} , we can use CLIP to check the semantic alignment of the generated image and CIE_{input} . In particular, we extract the CIE from the generated image as $CIE_{rebuilt}$ and design a loss function called \mathcal{L}_{sem_cons} to minimize the cosine distance between $CIE_{rebuilt}$ and CIE_{input} . The subscript of the loss function is short for $Reconstructing\ Semantics\ Consistency$. Taking G to denote pre-trained StyleGAN and $CLIP_I$ to denote the image encoder of CLIP, this loss is calculated by

$$\mathcal{L}_{sem_cons} = CosDis(CIE_{input}, CLIP_I(G(SE_{pred}))). \tag{8}$$

For the basic constraint of the network, we use a 11 loss function called \mathcal{L}_{l1} between SE_{pred} and SE_{true} . It is calculated by

$$\mathcal{L}_{l1} = ||SE_{pred} - SE_{true}||_1. \tag{9}$$

Besides, the network should make sure that the predicted SE_{pred} is within the \mathcal{Z} space of StyleGAN. Otherwise, StyleGAN cannot generate images from the SEs out of the latent space. Because the distribution of \mathcal{Z} space is clearly a standard normal distribution, all the SEs should have mean values of 0 and standard deviations of 1. This character helps us to design a regularization loss called \mathcal{L}_{reg} to ensure the generated SEs are all within \mathcal{Z} space easily and this is the reason why we use \mathcal{Z} space. This loss is calculated by

$$\mathcal{L}_{reg} = ||mean(SE_{pred})||_1 + ||std(SE_{pred}) - 1||_1.$$
 (10)

To sum up, the total loss of our network is shown below.

$$\mathcal{L} = \lambda_{sem_cons} \cdot \mathcal{L}_{sem_cons} + \lambda_{l1} \cdot \mathcal{L}_{l1} + \lambda_{reg} \cdot \mathcal{L}_{reg}, \tag{11}$$

where λ_{sem_cons} , λ_{l1} and λ_{reg} are the corresponding weights of all the losses. There values are 1.0, 0.3, 0.3 respectively.

After getting the *SE*, we can simply generate the corresponding image from it by StyleGAN. But there is still a gap between the




Figure 4: Translation results for human faces on descriptions with simple words by multiple methods. The major attributes are underlined.

generated images and illustrations because most illustrations are more abstract than realistic images. In order to bridge this gap, we adopt an existing stylization method [28] to cartoonize the images at last and get the final design of illustration.

4 EXPERIMENTAL RESULTS

In this section, we show a lot of experimental results to demonstrate the superiority of our framework and evaluate the effectiveness of the modules we propose. The implementation details to ensure the reproducibility are provided in the supplementary materials.

4.1 Baseline Methods

To demonstrate the superiority of the method we propose, we compare our translation results with state-of-the-art methods including DF-GAN (CVPR 2022) [26], TediGAN-B (arXiv 2021) [30] and StyleCLIP (ICCV 2021) [17]. StyleCLIP, as a work aiming at image manipulation, can also be used for text-to-image translation with the proposed first technique of latent optimization by assigning an origin latent. TediGAN-B and StyleCLIP can process complicated texts due to the usage of CLIP, while DF-GAN cannot. For the task on human faces, we retrained DF-GAN on the Multi-Modal CelebA-HQ dataset Xia et al. [29]. Other previous methods which need to be retrained *e.g.*, DM-GAN (CVPR 2019) [43], SD-GAN (CVPR 2019) [33] and AttnGAN (CVPR 2018) [31] get approximate results to DF-GAN and they also cannot process the words out of the vocabulary of the dataset, so we only compare with DF-GAN.




Figure 5: Translation results for human faces on descriptions with complicated words by multiple methods. The major attributes are underlined.



Figure 6: Different results from one description by applying random factors. The major attributes are underlined.

4.2 Comparisons to State-of-the-Art Methods

Qualitative Comparison. First, we qualitatively compare our results with the results of other methods. To demonstrate the ability to translate the input text description to fine-grained images without the interference of style transfer, all the results of this section are not style transferred. Because DF-GAN can only process the words within the vocabulary of training, we first translate sentences with simple words which appear in the Multi-Modal CelebA-HQ dataset in order to compare with DF-GAN fairly. The results are shown in Figure 4. It can be seen that our method performs much better than other works. We translate all the semantics of the input text and the images are visually pleasing, while the results of other methods cannot guarantee, e.g., we translate the description of "black woman" and the description of "eyeglasses" successfully while other methods fail. Then we show translation results on relatively complex texts in Figure 5. There are many descriptions which

	Ours		TediGAN-B [30]	DF-GAN [26]
Com. Acc. Prefer.(%)	90.6	5.1	4.3	-
Real. Prefer.(%)	78.3	20.8	0.9	-
Sim. Acc. Prefer.(%) Real. Prefer.(%)	83.8	9.5	1.9	4.8
	75.5	23.8	0.2	0.5

Table 1: The user study for translation results on text descriptions. "Com." denotes "with Complicated Words" and "Sim." denotes "with Simple Words". The best numbers are bold. For descriptions with complicated words, there are 1760 votes. For descriptions with simple words, there are 440 votes.

•		Ours	StyleCLIP [17]	TediGAN-B [30]	DF-GAN [26]
	IS↑	3.229	1.323	3.191	2.503

Table 2: Inception score comparison of generated results from different methods. ↑ means the higher the better.

are hard to be visualized or do not have direct relations to the human face, *e.g.*, "monk" and "16-18 years old". We translate those indirect descriptions into details in the result images and exclude irrelevant semantics while other methods like StyleCLIP fail.

We show the diversity of our results in Figure 6 because one description may match multiple images. We translate one text into diverse images by style mixing a random *SE* in the first few layers of StyleGAN. This is a special mechanism supported by StyleGAN. In order to make every result shown in this paper reproducible, all other results are generated without any random style mixing.

We also conduct a user study on the results for human faces of both simple and complicated texts. The users are asked to judge which one is the most photo-realistic (abbreviated as Real. Prefer.) and the most semantically aligned (abbreviated as Acc. Prefer.) to the given text. The cases with simple words contain 20 text-image pairs and cases with complicated words contain 80 text-image pairs. A total of 22 subjects participates in this user study and 2200 votes are collected. The results are shown in Table 1.

Quantitative Comparison. We evaluate inception score (IS) [23] to compare the diversity and quality of the generated images in Table 2. All the results are calculated from 100 samples except DF-GAN. The result of DF-GAN is calculated from 20 samples.

4.3 Illustration Results of Raw Descriptions

The final goal of our work is to automatically generate illustrations from raw descriptions. In order to demonstrate the ability of our framework on such tasks, we show more translation results of book characters in Figure 7 and Figure 1. At the same time, we offer the style transferred images of them. The style transfer method is provided by Wang and Yu [28]. These transferred images can be directly used as illustrations for books. Some of the descriptions are excerpted from books and some of them are obtained from the Internet. These descriptions contain very complex semantics.




Figure 7: Translation results for the face of famous characters on raw descriptions. The images of the left ones of each pair are our realistic image results while the right ones are style transferred illustrations as the final design. The *descriptions* are all raw descriptions which are obtained from the Internet or excerpted from books. The major attributes are underlined.

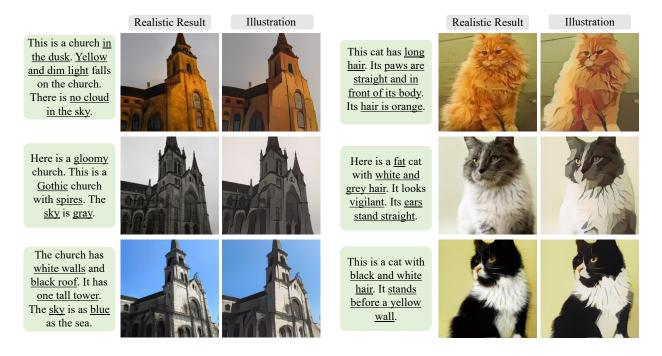


Figure 8: Translation results for non-face descriptions. The images of the left ones of each pair are our realistic image results while the right ones are style transferred illustrations as the final design. The major attributes are underlined.



Figure 9: The ablation study on the loss functions we propose. \mathcal{L}_{reg} helps our framework generate images with fidelity of human faces because it guarantees the projected SE is within \mathcal{Z} space. $\mathcal{L}_{sem\ cons}$ keeps the semantics of the input text.

	Image prompt with zeros as SE	Text prompt from CelebA-MultiModal	Our prompts
Lucie has pretty figure, a quantity of golden hair and a pair of blue eyes.			
She has brown eyes, pale skin. She is famous for her fashionably small waist.			

Figure 10: The ablation study on the prompt design. The first column uses the CIE of the image generated from SE which consists of only zeros. The second column uses the average CTE of all the captions from Multi-Modal CelebA-HQ.

It's clear that our method successfully translates the underlined attributes, whether they're specific or abstract. And those less relevant parts of texts without underlines do not have negative effects on our results. Besides, in Figure 1, there's an interesting fact that our method translates the text description of *Cho Chang* into an Asian girl because our method infers this from her Chinese name, *Cho*. In order to demonstrate our capability of translating general descriptions, we also show similar illustration results on churches and cats which are non-face cases in Figure 8.

4.4 Ablation Study

There are two main factors that have effects on the quality of our work, the method of getting prompt and the loss functions of the C2S projection network. We demonstrate their effectiveness by giving an ablation study. In Figure 9, we show the results without the proposed losses. In Figure 10, we show ablation study on prompt design. As we discuss in Section 3.1, prompts should represent a normal semantic, we compare our design to several other designs which may contain the semantic of "normal". For the image prompt, ours is obtained from a big set of images, so it deserves a better performance. But for the text prompt, the prompt obtained from Multi-Modal CelebA-HQ performs worse than the manually specified text prompt by us, e.g., the corresponding faces look younger than we expect. That's because the quality of this dataset is not high enough. In this dataset, the captions of kids will be indicated

	Ours	MLP
CIE Distance ↓	0.1037	0.2852
FID↓	112.91	119.83
IS↑	3.229	3.133

Table 3: The ablation study on network architecture. We compare our C2S projection network and a simple MLP. \uparrow means the higher the better and vice versa.

			SHILL
He is a white		He is an old man	
man with		with beard.	
beard and	9	There's a woman	
blue hair. He	1	beside him with	
looks sad.		long hair.	
	MINISTER OF		A CONTRACTOR OF THE PARTY OF TH

Figure 11: The failure cases. The successful attributes are blue and wrong attributes are red (best view in color).

as "young" while the captions of adults will not be indicated as "grown". So the average of these captions will bias to young kids.

Besides, in Table 3, we provide the comparison of performance between the *C2S* projection network architecture we propose and a simple MLP with the same number, 54, of fully connected layers. We use the average cosine distance between *CIEs* of generated images and original images to prove the ability of keeping semantically alignment, Fréchet Inception Distance (FID) [6] and IS [23] to prove the quality and diversity of generated images. The FID is calculated between 100 generated samples and 2000 random samples from FFHQ [7] and the IS is calculated from 100 generated samples.

4.5 Failure Cases and Discussions

There are two kinds of failure cases of the proposed method. First, if the image we expect is out of the generation domain of Style-GAN, it is hard to be generated. Second, if there is more than one person described in one input, our framework may be confused and generate an image that contains attributes from not only one person. These failure cases are shown in Figure 11.

We consider that there may be two reasons for these failures. First, there's a limitation of the generation domain of StyleGAN. Second, there's still room for improvement of our framework to better leverage CLIP embeddings of texts with complicated texts.

5 CONCLUSIONS

We have proposed a framework for illustrating complicated semantics. Our framework is able to deal with various text inputs and generate impressive images with high quality, fidelity, and semantic alignment to the input texts due to our appropriate design with pre-trained models including CLIP and our StyleGAN. Our method is a general method that can be used to translate multiple kinds of objectives, *e.g.*, human faces, churches, and cats. Extensive experiments on different kinds of input text descriptions demonstrate the superiority of our method. User study also shows that most people prefer our method to other state-of-the-art methods because of the visually pleasant results and semantic accurateness.

REFERENCES

- Jacob Devlin, Ming-Wei Chang, Kenton Lee, and Kristina Toutanova. 2018. BERT: Pre-training of Deep Bidirectional Transformers for Language Understanding. arXiv preprint arXiv:1810.04805 (2018).
- [2] Hao Dong, Simiao Yu, Chao Wu, and Yike Guo. 2017. Semantic Image Synthesis via Adversarial Learning. In Proceedings of the IEEE International Conference on Computer Vision. 5706–5714.
- [3] Jianlong Fu, Heliang Zheng, and Tao Mei. 2017. Look Closer to See Better: Recurrent Attention Convolutional Neural Network for Fine-grained Image Recognition. In Proceedings of the IEEE Conference on Computer Vision and Pattern Recognition. 4438–4446.
- [4] Rinon Gal, Or Patashnik, Haggai Maron, Gal Chechik, and Daniel Cohen-Or. 2021. StyleGAN-NADA: CLIP-Guided Domain Adaptation of Image Generators. arXiv preprint arXiv:2108.00946 (2021).
- [5] Ian Goodfellow, Jean Pouget-Abadie, Mehdi Mirza, Bing Xu, David Warde-Farley, Sherjil Ozair, Aaron Courville, and Yoshua Bengio. 2014. Generative Adversarial Nets. Advances in Neural Information Processing Systems 27 (2014).
- [6] Martin Heusel, Hubert Ramsauer, Thomas Unterthiner, Bernhard Nessler, and Sepp Hochreiter. 2017. GANs Trained by a Two Time-Scale Update Rule Converge to a Local Nash Equilibrium. Advances in Neural Information Processing Systems 30 (2017).
- [7] Tero Karras, Samuli Laine, and Timo Aila. 2019. A Style-Based Generator Architecture for Generative Adversarial Networks. In Proceedings of the IEEE/CVF Conference on Computer Vision and Pattern Recognition. 4401–4410.
- [8] Tero Karras, Samuli Laine, Miika Aittala, Janne Hellsten, Jaakko Lehtinen, and Timo Aila. 2020. Analyzing and Improving the Image Quality of StyleGAN. In Proceedings of the IEEE/CVF Conference on Computer Vision and Pattern Recognition. 8110–8119.
- [9] Bowen Li, Xiaojuan Qi, Thomas Lukasiewicz, and Philip Torr. 2019. Controllable Text-to-Image Generation. Advances in Neural Information Processing Systems 32 (2019).
- [10] Bowen Li, Xiaojuan Qi, Thomas Lukasiewicz, and Philip HS Torr. 2020. ManiGAN: Text-Guided Image Manipulation. In Proceedings of the IEEE/CVF Conference on Computer Vision and Pattern Recognition. 7880–7889.
- [11] Bowen Li, Xiaojuan Qi, Philip Torr, and Thomas Lukasiewicz. 2020. Lightweight Generative Adversarial Networks for Text-Guided Image Manipulation. Advances in Neural Information Processing Systems 33 (2020), 22020–22031.
- [12] Wenbo Li, Pengchuan Zhang, Lei Zhang, Qiuyuan Huang, Xiaodong He, Siwei Lyu, and Jianfeng Gao. 2019. Object-driven Text-to-Image Synthesis via Adversarial Training. In Proceedings of the IEEE/CVF Conference on Computer Vision and Pattern Recognition. 12174–12182.
- [13] Xiang Lisa Li and Percy Liang. 2021. Prefix-Tuning: Optimizing Continuous Prompts for Generation. arXiv preprint arXiv:2101.00190 (2021).
- [14] Pengfei Liu, Weizhe Yuan, Jinlan Fu, Zhengbao Jiang, Hiroaki Hayashi, and Graham Neubig. 2021. Pre-train, Prompt, and Predict: A Systematic Survey of Prompting Methods in Natural Language Processing. arXiv preprint arXiv:2107.13586 (2021).
- [15] Xiao Liu, Yanan Zheng, Zhengxiao Du, Ming Ding, Yujie Qian, Zhilin Yang, and Jie Tang. 2021. GPT Understands, Too. arXiv preprint arXiv:2103.10385 (2021).
- [16] Mehdi Mirza and Simon Osindero. 2014. Conditional Generative Adversarial Nets. arXiv preprint arXiv:1411.1784 (2014).
- [17] Or Patashnik, Zongze Wu, Eli Shechtman, Daniel Cohen-Or, and Dani Lischinski. 2021. StyleCLIP: Text-Driven Manipulation of StyleGAN Imagery. In Proceedings of the IEEE/CVF International Conference on Computer Vision. 2085–2094.
- [18] Tingting Qiao, Jing Zhang, Duanqing Xu, and Dacheng Tao. 2019. Mirror-GAN: Learning Text-to-Image Generation by Redescription. In Proceedings of the IEEE/CVF Conference on Computer Vision and Pattern Recognition. 1505–1514.
- [19] Alec Radford, Jong Wook Kim, Chris Hallacy, Aditya Ramesh, Gabriel Goh, Sandhini Agarwal, Girish Sastry, Amanda Askell, Pamela Mishkin, Jack Clark, et al. 2021. Learning Transferable Visual Models from Natural Language Supervision. In International Conference on Machine Learning. 8748–8763.
- [20] Aditya Ramesh, Mikhail Pavlov, Gabriel Goh, Scott Gray, Chelsea Voss, Alec Radford, Mark Chen, and Ilya Sutskever. 2021. Zero-Shot Text-to-Image Generation. In International Conference on Machine Learning. 8821–8831.
- [21] Scott Reed, Zeynep Akata, Xinchen Yan, Lajanugen Logeswaran, Bernt Schiele, and Honglak Lee. 2016. Generative Adversarial Text to Image Synthesis. In International Conference on Machine Learning. 1060–1069.
- [22] Laria Reynolds and Kyle McDonell. 2021. Prompt Programming for Large Language Models: Beyond the Few-Shot Paradigm. In Extended Abstracts of the 2021

- CHI Conference on Human Factors in Computing Systems. 1-7.
- [23] Tim Salimans, Ian Goodfellow, Wojciech Zaremba, Vicki Cheung, Alec Radford, and Xi Chen. 2016. Improved Techniques for Training GANs. Advances in Neural Information Processing Systems 29 (2016).
- [24] Timo Schick and Hinrich Schütze. 2020. It's Not Just Size That Matters: Small Language Models Are Also Few-Shot Learners. arXiv preprint arXiv:2009.07118 (2020).
 [25] Taylor Shin, Yasaman Razeghi, Robert L Logan IV, Eric Wallace, and Sameer
- [25] Taylor Shin, Yasaman Razeghi, Robert L Logan IV, Eric Wallace, and Sameer Singh. 2020. AutoPrompt: Eliciting Knowledge from Language Models with Automatically Generated Prompts. arXiv preprint arXiv:2010.15980 (2020).
- [26] Ming Tao, Hao Tang, Songsong Wu, Nicu Sebe, Xiao-Yuan Jing, Fei Wu, and Bingkun Bao. 2020. DF-GAN: Deep Fusion Generative Adversarial Networks for Text-to-Image Synthesis. arXiv preprint arXiv:2008.05865 (2020).
- [27] Ashish Vaswani, Noam Shazeer, Niki Parmar, Jakob Uszkoreit, Llion Jones, Aidan N Gomez, Łukasz Kaiser, and Illia Polosukhin. 2017. Attention is All You Need. Advances in Neural Information Processing Systems 30 (2017).
- [28] Xinrui Wang and Jinze Yu. 2020. Learning to Cartoonize Using White-box Cartoon Representations. In Proceedings of the IEEE/CVF Conference on Computer Vision and Pattern Recognition. 8090–8099.
- [29] Weihao Xia, Yujiu Yang, Jing-Hao Xue, and Baoyuan Wu. 2021. TediGAN: Text-Guided Diverse Face Image Generation and Manipulation. In Proceedings of the IEEE/CVF Conference on Computer Vision and Pattern Recognition. 2256–2265.
- [30] Weihao Xia, Yujiu Yang, Jing-Hao Xue, and Baoyuan Wu. 2021. Towards Open-World Text-Guided Face Image Generation and Manipulation. arXiv preprint arXiv: 2104.08910 (2021).
- [31] Tao Xu, Pengchuan Zhang, Qiuyuan Huang, Han Zhang, Zhe Gan, Xiaolei Huang, and Xiaodong He. 2018. Attngan: Fine-grained text to image generation with attentional generative adversarial networks. In Proceedings of the IEEE Conference on Computer Vision and Pattern Recognition. 1316–1324.
- [32] Fuzhi Yang, Huan Yang, Jianlong Fu, Hongtao Lu, and Baining Guo. 2020. Learning Texture Transformer Network for Image Super-Resolution. In Proceedings of the IEEE/CVF Conference on Computer Vision and Pattern Recognition. 5791–5800.
- [33] Guojun Yin, Bin Liu, Lu Sheng, Nenghai Yu, Xiaogang Wang, and Jing Shao. 2019. Semantics Disentangling for Text-to-Image Generation. In Proceedings of the IEEE/CVF Conference on Computer Vision and Pattern Recognition. 2327–2336.
- [34] Yanhong Zeng, Jianlong Fu, and Hongyang Chao. 2020. Learning Joint Spatial-Temporal Transformations for Video Inpainting. In Proceedings of the European Conference on Computer Vision. 528–543.
- [35] Yanhong Zeng, Jianlong Fu, Hongyang Chao, and Baining Guo. 2019. Learning Pyramid-Context Encoder Network for High-Quality Image Inpainting. In Proceedings of the IEEE/CVF Conference on Computer Vision and Pattern Recognition. 1486–1494.
- [36] Yanhong Zeng, Jianlong Fu, Hongyang Chao, and Baining Guo. 2022. Aggregated Contextual Transformations for High-Resolution Image Inpainting. IEEE Transactions on Visualization and Computer Graphics (2022).
- [37] Yanhong Zeng, Huan Yang, Hongyang Chao, Jianbo Wang, and Jianlong Fu. 2021. Improving Visual Quality of Image Synthesis by a Token-based Generator with Transformers. Advances in Neural Information Processing Systems 34 (2021), 21125–21137.
- [38] Han Zhang, Tao Xu, Hongsheng Li, Shaoting Zhang, Xiaogang Wang, Xiaolei Huang, and Dimitris N Metaxas. 2017. StackGAN: Text to Photo-realistic Image Synthesis with Stacked Generative Adversarial Networks. In Proceedings of the IEEE International Conference on Computer Vision. 5907–5915.
- [39] Han Zhang, Tao Xu, Hongsheng Li, Shaoting Zhang, Xiaogang Wang, Xiaolei Huang, and Dimitris N Metaxas. 2018. StackGAN++: Realistic Image Synthesis with Stacked Generative Adversarial Networks. IEEE Transactions on Pattern Analysis and Machine Intelligence 41, 8 (2018), 1947–1962.
- [40] Weiyu Zhang, Yiyang Ma, Di Zhu, Lei Dong, and Yu Liu. 2022. MetroGAN: Simulating Urban Morphology with Generative Adversarial Network. arXiv preprint arXiv:2207.02590 (2022).
- [41] Zizhao Zhang, Yuanpu Xie, and Lin Yang. 2018. Photographic Text-to-Image Synthesis with a Hierarchically-nested Adversarial Network. In Proceedings of the IEEE Conference on Computer Vision and Pattern Recognition. 6199–6208.
- [42] Heliang Zheng, Jianlong Fu, Tao Mei, and Jiebo Luo. 2017. Learning Multi-Attention Convolutional Neural Network for Fine-grained Image Recognition. In Proceedings of the IEEE International Conference on Computer Vision. 5209–5217.
- [43] Minfeng Zhu, Pingbo Pan, Wei Chen, and Yi Yang. 2019. DM-GAN: Dynamic Memory Generative Adversarial Networks for Text-to-Image Synthesis. In Proceedings of the IEEE/CVF Conference on Computer Vision and Pattern Recognition. 5802–5810.